

Geometry



Geometry is a stunning range of chevron shaped wall tiles that can be used to create dynamic herringbone and zig-zag patterns. When ordered the tiles will arrive in batches made up of an equal amount of left and right shaped pieces.







SIZES AND FINISHES

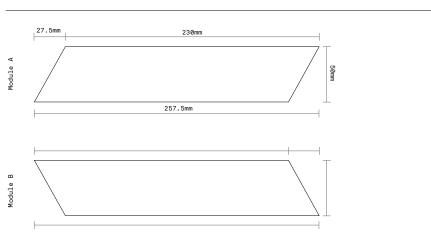
50x230 8mm

***** \(\)

All colours*

♦ Silk Satin

DIAGRAM



NOTES

Geometry is composed of 2 different pieces, 'Module A' and 'Module B'; the ordered quantity will be delivered 50% 'Module A' and 50% 'Module B'.

^{*} Selected colours, Ionic and Harlen, are only available in a Satin finish.

Geometry

APPEARANCE

Mono Colour

MATERIAL

Ceramic

USAGE

Walls only

SHADE VARIATION

V1 - Uniform

ISO 10545 RESULTS

2. DIMENSIONS AND SURFACE QUALITY

Conforms

10. MOISTURE EXPANSION

No rating

3. WATER ABSORPTION

> 10%

12. FROST RESISTANCE

No rating

4. FLEXURAL STRENGTH

No rating

13. CHEMICAL RESISTANCE

No rating

6. DEEP ABRASION RESISTANCE

No rating

14. STAIN RESISTANCE

No rating

8. LINEAR THERMAL EXPANSION

No rating

No rating

9. THERMAL SHOCK RESISTANCE

MANUFACTURER CERTIFICATIONS:

EPD: Available

For LEED, BREEAM and WELL information, please ask for details. On request tiles can be tested to PTV BS7976-2. HSE surface roughness and NCS Colour values are also available upon request.

All sizes shown are nominal. Due to the printing process and differing screen values actual tile colours may vary. E&OE. © Solus Ceramics Limited 2023. 005a.



EC1M 5RJ