



Transfix is a revolutionary range that has been developed to meet the needs of modern interior and exterior architecture. The full bodied porcelain tiles are available in a number of large format sizes, intriguing colours and three finishes.

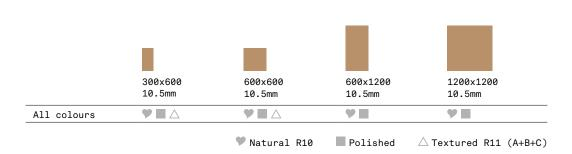









SIZES AND FINISHES



MOSAICS



Mosaic A

300x300mm

Natural finish and Natural/Polished finish.

Available in all colours

APPEARANCE

Concrete

MATERIAL

Porcelain

USAGE

Floors and Walls

SHADE VARIATION

V2 - Light

SPECIAL PIECES

Available in all colours.

For more information contact our sales team.

BATTISCOPA

95x600mm

GRADONE STEP

1200x325mm



ISO 10545 RESULTS

2. DIMENSIONS AND SURFACE QUALITY

Conforms

10. MOISTURE EXPANSION

No rating

3. WATER ABSORPTION

0.5%

12. FROST RESISTANCE

Conforms

4. FLEXURAL STRENGTH

50 N/mm²

13. CHEMICAL RESISTANCE

Conforms

6. DEEP ABRASION RESISTANCE

140mm³

14. STAIN RESISTANCE

Conforms

8. LINEAR THERMAL EXPANSION

≤ 7x10⁻⁶ °C

SLIP RESISTANCE (DIN 51130-51097)

Natural R10 Textured R11 (A+B+C)

9. THERMAL SHOCK RESISTANCE

Conforms

MANUFACTURER CERTIFICATIONS:



EPD: Available

ISO 14001

For LEED, BREEAM and WELL information, please ask for details. On request tiles can be tested to PTV BS7976-2. HSE surface roughness and NCS Colour values are also available upon request.

All sizes shown are nominal. Due to the printing process and differing screen values actual tile colours may vary. E&OE. © Solus Ceramics Limited 2023. 005b.

≤ 44.4%

Pre-consumer

EC1M 5RJ